

An example of a poster with the title, which extends through the two lines

Author: Name Surname 1, Name Surname 2, Name surname 3
Affiliation of authors

name.surname@example.com, name.surname@example.com, name.surname@example.com

1. Title

This is an example of research poster and should be used for posters. Poster is approximately 118 cm X 84 cm (A0 format) landscape orientation. When prepearin poster one should:

- avoid a lot of text,
- use illustration, graphics,

Description of the work, motivation and other background information you can emphasize with pictures or illustrations on the scenic and lucid way explaining what it was about.

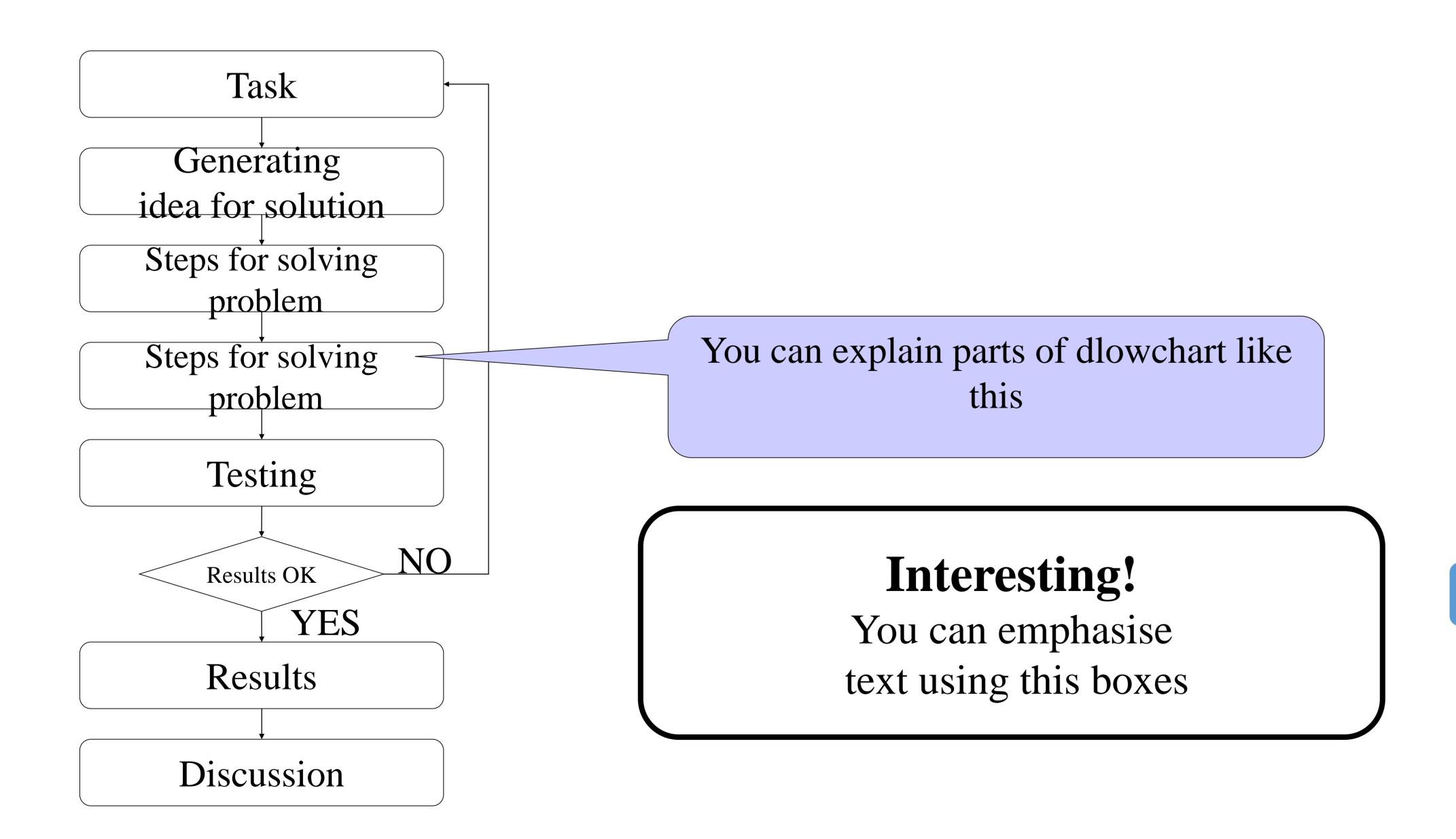
2. Title

This template is provided by the FARAON 2022 organisers for poster preparation. You can add or delete subtitles if necessary.

3. Title

Insert your text here!

Useful way of data presentation given below!

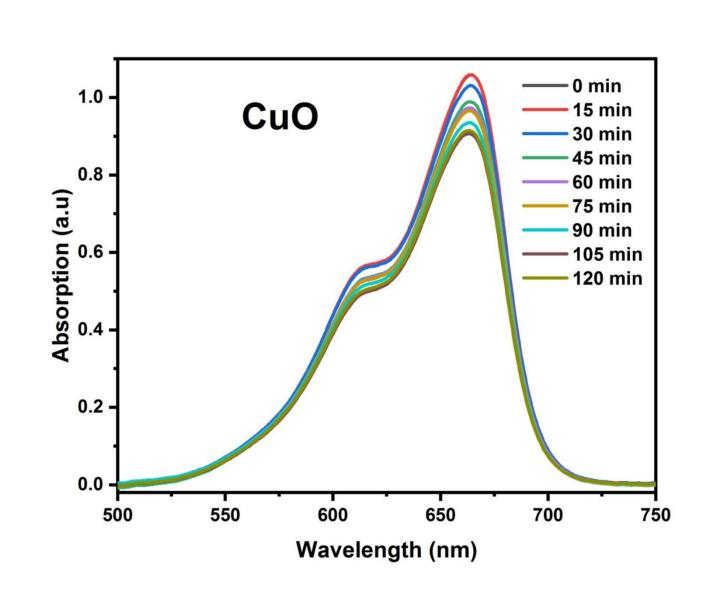


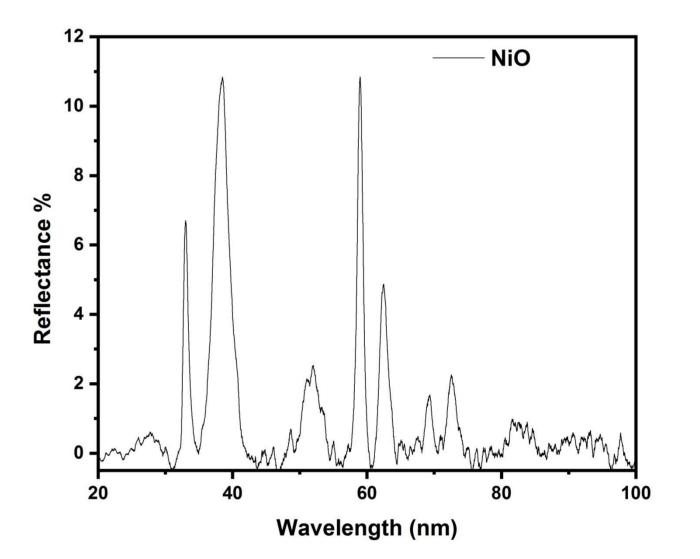
4. Title

Insert your text here!

Useful way of data presentation given below!

Each figure must have explination





Graphical Representation with 2 graphs

Figure. This is the graphical representation

Table. This is numerical representation of results.

Numerical results				
1.3	-4	3.4	2.4	73
3.4	3.3	3.3	6.6	7.7
8.8	9.9	1.1	2.2	0.1
0.1	0.2	0.3	0.4	0.5

5. Conclusion

Insert your text here!

References

[1]